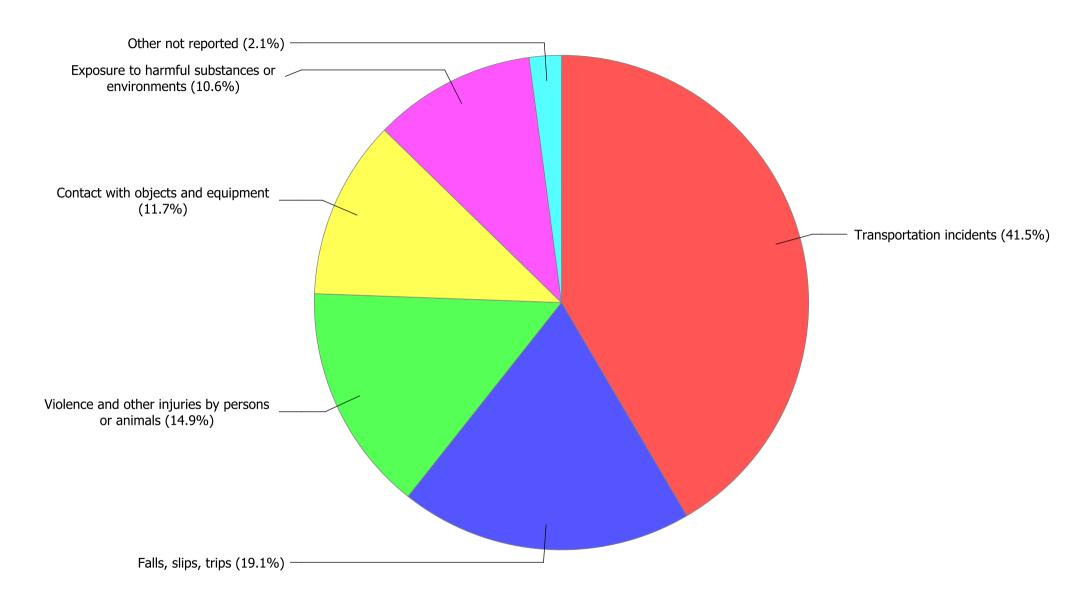
Workplace fatal injuries by event or exposure, all ownerships, Arizona, 2019 (94 total fatal injuries)

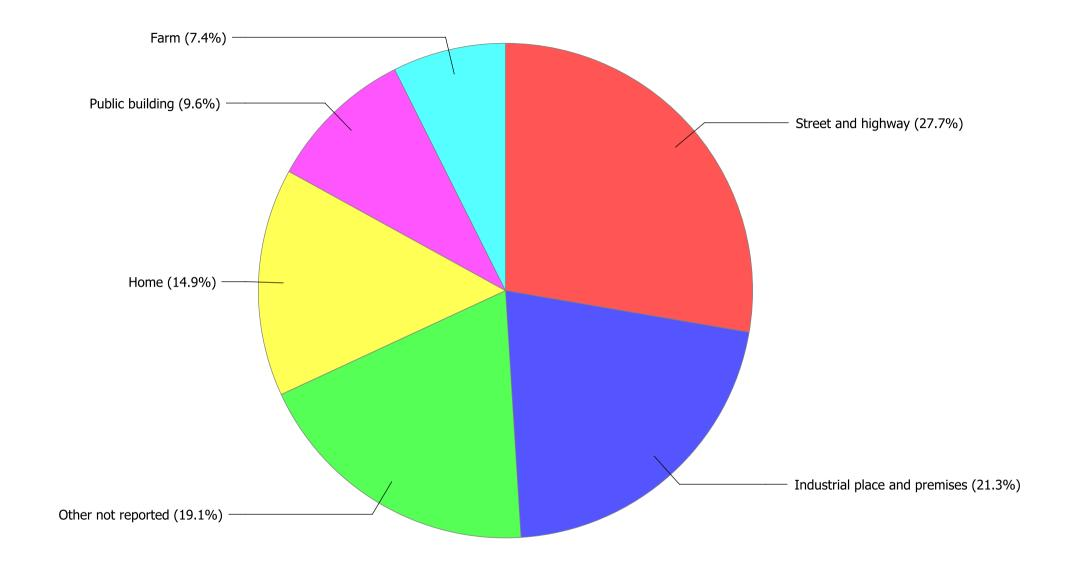
Characteristics	Value
Fires and explosions	-
Transportation incidents	39
Falls, slips, trips	18
Violence and other injuries by persons or animals	14
Contact with objects and equipment	11
Exposure to harmful substances or environments	10
Other not reported	2



[SOURCE: U.S. Bureau of Labor Statistics, U.S. Department of Labor, 2020]

Fatal work injuries by location, all ownerships, Arizona, 2019 (94 total fatal injuries)

Characteristics	Value
Mine and quarry	-
Place for recreation and sport	-
Residential institution	-
Street and highway	26
Industrial place and premises	20
Other not reported	18
Home	14
Public building	9
Farm	7

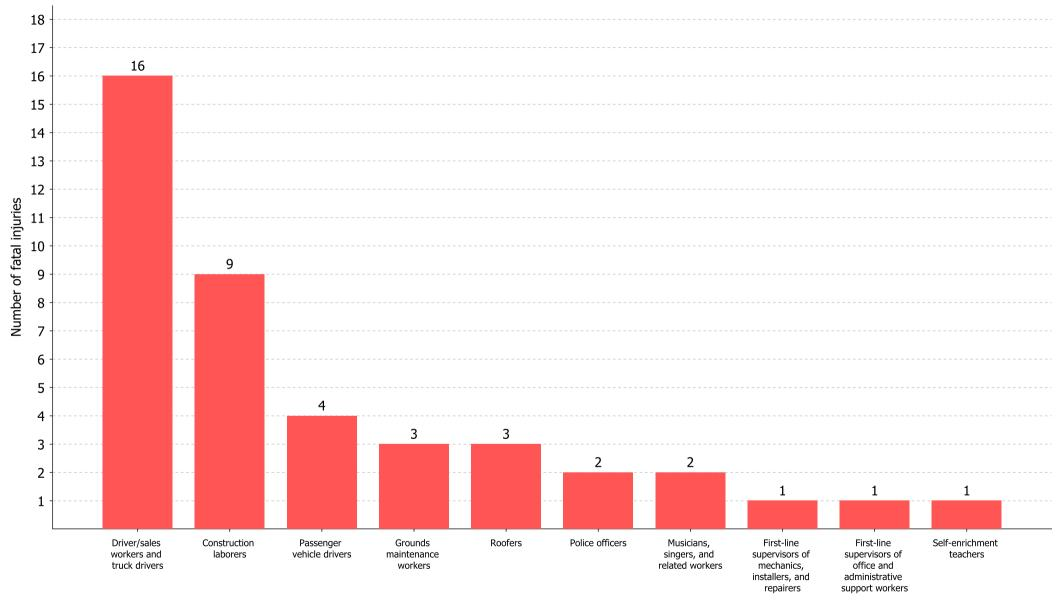


[SOURCE: U.S. Bureau of Labor Statistics, U.S. Department of Labor, 2020]

Occupations with the largest number of worker fatal injuries, all ownerships, Arizona, 2019 (94 total fatal injuries)

Characteristics	Value
Driver/sales workers and truck drivers	16
Construction laborers	9
Passenger vehicle drivers	4
Grounds maintenance workers	3
Roofers	3
Police officers	2
Musicians, singers, and related workers	2
First-line supervisors of mechanics, installers, and repairers	1
First-line supervisors of office and administrative support workers	1
Self-enrichment teachers	1

Occupations with the largest number of worker fatal injuries, all ownerships, Arizona, 2019 (94 total fatal injuries)



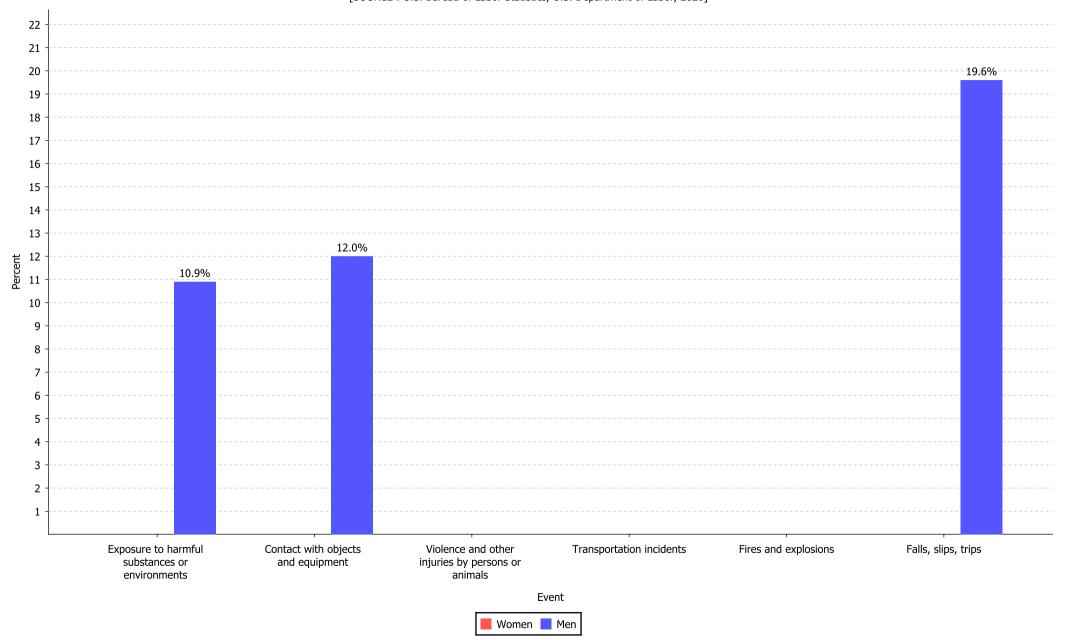
Occupation

[SOURCE: U.S. Bureau of Labor Statistics, U.S. Department of Labor, 2020]

Fatal work injuries varied between men and women, all ownerships, Arizona, 2019 (92 men, -- women)

Characteristics	Men	Women
Exposure to harmful substances or environments	10	-
Contact with objects and equipment	11	-
Violence and other injuries by persons or animals	-	-
Transportation incidents	-	-
Fires and explosions	-	-
Falls, slips, trips	18	-

Fatal work injuries varied between men and women, all ownerships, Arizona, 2019 (92 men, -- women) [SOURCE: U.S. Bureau of Labor Statistics, U.S. Department of Labor, 2020]



Fatal work injuries in selected industries, all ownerships, Arizona, 2019 (94 total fatal injuries)

Characteristics	Value
Natural resources and mining	5
Construction	23
Manufacturing	6
Trade, transportation, and utilities	-
Information	-
Financial activities	-
Professional and business services	8
Educational and health services	-
Leisure and hospitality	-
Other services, except public administration	6

[SOURCE: U.S. Bureau of Labor Statistics, U.S. Department of Labor, 2020]

Industry

Financial

activities

Professional

and business

services

Educational and

health services

Leisure and

hospitality

Other services,

except public

administration

Information

Trade, transportation,

and utilities

Manufacturing

Construction

Natural

resources and mining